

## **SRF Limited**

Q2 & H1FY15 Results Presentation
October 2014

## Diversity. Innovation. Performance













## Disclaimer

Certain statements in this document may be forward-looking statements. Such forward-looking statements are subject to certain risks and uncertainties like regulatory changes, local political or economic developments, and many other factors that could cause our actual results to differ materially from those contemplated by the relevant forward-looking statements. SRF Limited will not be in any way responsible for any action taken based on such statements and undertakes no obligation to publicly update these forward looking statements to reflect subsequent events or circumstances.



## Contents



- **Q2 & H1FY15 Segmental Performance**
- **Company Overview**
- Outlook



# **Q2 & H1FY15 Results Overview**







## **Abridged Statement of Profit & Loss**

(Rs. crore)	Q2 FY15	Q2 FY14	% Y-o-Y Growth	H1 FY15	H1 FY14	% Y-o-Y Growth
Net Operating Revenue	928.17	843.89	10%	1870.26	1668.80	12%
EBIT	139.31	90.88	<i>53%</i>	291.27	178.89	<i>63%</i>
EBIT Margin (%)	15.00%	10.77%		15.57%	10.72%	
Depreciation	52.15	47.97	9%	101.26	96.36	5%
Interest	27.33	22.60	21%	50.73	42.87	18%
Profit Before Tax	109.18	61.74	77%	237.62	113.10	110%
Profit After Tax	76.85	47.77	61%	176.32	91.58	93%
Profit After Tax Margin (%)	8.28%	5.66%		9.43%	5.49%	
Diluted EPS (Rs.)	13.38	8.32	61%	30.71	15.95	93%

Standalone



## **Results Overview**

### Financial Overview

## **Abridged Balance Sheet**

As at Sep 31, 2014	As at Mar 31, 2014	(Rs. crore)	As at Sep 31, 2014	As at Mar 31, 2014
58.44	58.44			
2242.03	2105.08			
1284.71	1148.14	Non-current assets	3105.13	3055.98
1252.12	1153.54	Current assets	1732.17	1409.22
4837.30	4465.20	TOTAL ASSETS	4837.30	4465.20
	Sep 31, 2014  58.44  2242.03  1284.71  1252.12	Sep 31, 2014       Mar 31, 2014         58.44       58.44         2242.03       2105.08         1284.71       1148.14         1252.12       1153.54	Sep 31, 2014       Mar 31, 2014       (Rs. crore)         58.44       58.44       58.44         2242.03       2105.08         1284.71       1148.14       Non-current assets         1252.12       1153.54       Current assets	Sep 31, 2014       Mar 31, 2014       (Rs. crore)       Sep 31, 2014         58.44       58.44       58.44       2242.03       2105.08         1284.71       1148.14       Non-current assets       3105.13         1252.12       1153.54       Current assets       1732.17

Standalone



### **Results Overview**

Management's Message

Commenting on the performance for Q2 & H1FY15, Mr. Ashish Bharat Ram, Managing Director, SRF Limited, said:

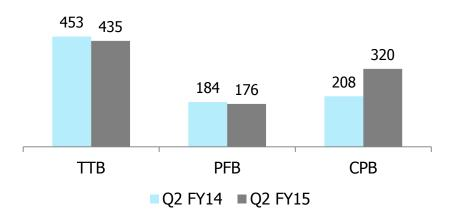
"The overall operations performed well this quarter. The Company's strategy of growing the Chemicals Business is paying dividends. Our traditional businesses should pick up once the economy rebounds."

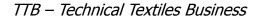


## **Segment Results**

Revenue & EBIT

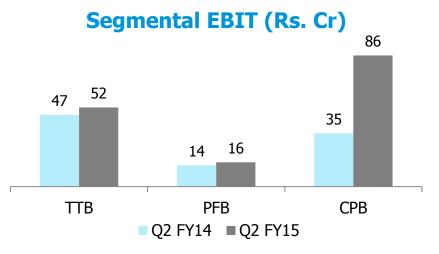
### **Segmental Revenues (Rs. Cr)**





PFB - Packaging Films Business

CPB – Chemicals & Polymers Business

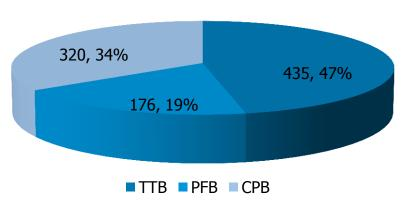




## **Segment Results**

### Revenue Share

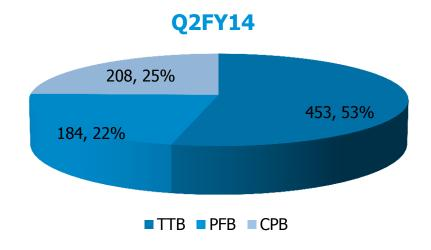




TTB - Technical Textiles Business

PFB - Packaging Films Business

CPB – Chemicals & Polymers Business















Chemicals & Polymers

Packaging Films

Q2 & H1FY15 Segmental Overview



Chemicals & Polymers

Packaging Films

**Results Update** 

(Rs. crore)	Segment Revenues	% contribution to Revenues	PBIT	% contribution to PBIT
Q2 FY15	434.62	46.83%	51.65	47.31%
Q2 FY14	452.93	<i>53.67%</i>	46.66	75.57%
% Shift	-4%		11%	
H1 FY15	888.88	47.53%	96.31	40.53%
H1 FY14	889.10	53.28%	85.00	75.15%
% Shift	-0.02%		13%	



## **Key Highlights**

**Technical Textiles** 

- Nylon Tyre Cord Fabrics segment reported subdued volumes on account of sluggish sales witnessed in
  the commercial vehicle market. The Company maintained operating margins by enhancing cost
  efficiencies. Reduction in diesel prices and anticipated pick up in infrastructure & mining activities are
  long term positives for the segment going forward
- Other segments like Belting fabrics and Polyester Tyre Cord Fabrics registered positive performance owing to increased efficiencies

- · Free cash flow generating business with stable contribution to overall revenues and profitability
- No further major investments anticipated









Chemicals & Polymers

Packaging Films

# Q2 & H1FY15 Segmental Overview



## Chemicals & Polymers

## Packaging Films

## **Results Update**

(Rs. crore)	Segment Revenues	% contribution to Revenues	PBIT	% contribution to PBIT
Q2 FY15	319.58	34.43%	85.71	<i>78.50%</i>
Q2 FY14	208.26	24.68%	34.75	56.28%
% Shift	53%		147%	
H1 FY15	640.10	34.23%	162.53	68.40%
H1 FY14	437.95	26.24%	87.33	77.21%
% Shift	46%		86%	



### Chemicals & Polymers

### t a late

### **Key Highlights**



- The Company registered healthy performance in the Refrigerant and Specialty Chemical segments
- Sales volume of HFC 134a improved due to commissioning of the second plant at the Dahej Complex. The Company also witnessed higher demand for R 22 during the quarter leading to improved volumes in the segment
- Specialty Chemicals division delivered strong growth during the period under review with the commissioning of new facilities at the Dahej complex. New facilities will also help maintain the growth momentum going forward

- Outlook for Specialty Chemicals Business remains robust
- Enhanced R 134a capacities should improve volumes
- Investments in Dahej to aid improvement in revenues and profitability in FY15
- Currently, 100% capacity utilisation of Engineering Plastic Plants













Chemicals & Polymers

Packaging Films

# Q2 & H1FY15 Segmental Overview



## Chemicals & Polymers

## Packaging Films

**Results Update** 

(Rs. crore)	Segment Revenues	% contribution to Revenues	PBIT	% contribution to PBIT
Q2 FY15	176.24	18.99%	16.00	14.65%
Q2 FY14	184.09	21.81%	13.99	22.66%
% Shift	-4%		14%	
H1 FY15	345.90	18.49%	26.60	11.19%
H1 FY14	344.04	20.62%	18.79	16.61%
% Shift	1%		42%	



### Chemicals & Polymers

Packaging Films

**Key Highlights** 

- Performance in the Packaging Films segment was stable with steady domestic demand. However, margins remained range bound given increase in global supplies
  - Utilisation rate remained close to full capacity in Q2FY15
- The Company expects the domestic business cycle to bottom out leading to an uptick in the segment's performance in the medium term

- BOPP and BOPET films go through industry cycles
- Global facilities in Thailand and South Africa to contribute positively in FY2015









# **Company Overview**



## **Overview**

### **Business Profile**

### Technical Textiles

- Tyre cord fabrics (nylon & polyester)
- Belting fabrics
- Coated fabrics
- Laminated fabrics
- Industrial yarns

### Chemicals & Polymers

#### Fluorochemicals

- Refrigerants
- Chlorinated solvents

### **Specialty Chemicals**

Organic intermediates

### **Engineering Plastics**

Polymer compounds

### Packaging Films

#### Films for Flexible Packaging

- Bi-axially OrientedPolyethyleneTerephthalate (BOPET)
- Bi-axially OrientedPolypropylene (BOPP)



## **Overview**

### **Growth Levers**

### **Focus on building** leadership businesses

Build and maintain market leadership in business segments

Continue to build new competencies in the chemical technology space

**Build a Company** known and respected for its R&D

capabilities

Focus on building knowledge based value-added products

### **Nurture innovation** through R&D

Reposition portfolio towards knowledge based products

De-risk from **Technical Textiles** Business

> **Drive growth in** new businesses







## Technical Textiles Business

- NTCF is expected to remain a key business in the segment and a generator of steady cash flow
- Demand for NTCF to mirror Indian GDP growth as it is closely linked to the transportation sector
- Improving macroeconomic environment to have a positive impact on coated and belting fabric segments going forward







## Chemicals & Polymers Business



- Expanded R 134a capacities should assist significant sales improvement in the domestic and export markets
- Loss of R 22 markets due to phase down for emissive use will be compensated by increasing feedstock use by the Specialty Chemicals segment
- Future potential and prospects of the Specialty Chemicals Business remain robust



Focus on expanding range of specialty products and moving towards higher value-added products in the agrochemical and pharmaceutical sectors

Ongoing investments in R&D leading to a healthy pipeline of new products:
 two new dedicated plants commissioned at Dahej fully stabilised



## Packaging Films Business





- Robust domestic FMCG demand and fast urbanisation leading to healthy growth in demand: industry being cyclical, the situation is expected to turnaround in the near future
- Focus on full utilisation of assets and incorporating more value-added products in the portfolio
- First full year contribution from international operations in FY 2015; expected to positively impact overall performance



### **About Us**

### **SRF**

SRF with a turnover of \$675 million (Rs. 4,000 crore) is a multi-business entity engaged in the manufacture of chemical based industrial intermediates. It's business portfolio covers Technical Textiles, Fluorochemicals, Specialty Chemicals, Packaging Films and Engineering Plastics. As a manufacturer of a wide range of products that make people's daily lives safer and more comfortable, SRF claims to touch everyone's life every day in more ways than one.

With headquarters in Gurgaon, India, the 5500-strong global workforce Company has operations in two more countries, Thailand and South Africa. SRF is the market leaders in most of its businesses in India and also enjoys significant global presence in some of its businesses.

The Company, equipped with state-of-the-art R&D facilities, boasts of its Chemical Technology Group that is actively involved in process innovations and product development. A winner of the prestigious Deming Prize for two of its businesses, tyre cord business in 2004 and Chemicals Business in 2012, SRF adopts TQM as a management way.

#### For further information please contact

#### **Mukund Trivedy**

Head of Corporate Communications SRF Limited

Mobile: +919871709177

Email: mukund.trivedy@srf.com

#### Anoop Poojari / Karl Kolah

CDR India

Tel: +91 22 6645 1211 / 1220

Email: anoop@cdr-india.com; karl@cdr-india.com



## Thank you